

1. Information on the occurrence of trends and events in the market environment of the Issuer, which in the Issuer's opinion may have important consequences in the future for the financial condition and results of the Issuer

1.1 Production results of Photon Energy N.V.'s power plants in the reporting period.

March proved to be an excellent month in terms of weather conditions, which resulted in an average performance of the proprietary power plants coming in 16.0% above expectations (+42.2% YTD, +32.0% YTD YOY). For more information, please refer to chapter 2 "Proprietary PV plants".

1.2 Photon Energy connects eight power plants in Almásfüzitő, Hungary with a total capacity of 5.5MWp.

During the reporting period, Photon Energy Solutions HU Kft grid-connected further eight PV power plants with a combined capacity of 5.5 MWp located in Almásfüzitő, Hungary, expanding the Group's proprietary portfolio of PV power plants to 37.1 MWp. Covering an area of 7.0 hectares, the plants are connected to the grid of E.ON Észak-dunántúli Áramhálózati Zrt and are expected to generate around 6.8 GWh of electricity per year.

The Group owns and operates these projects through its wholly-owned company Rácio Master Kft. The subsidiary owns eight KÁT licenses that entitle the power plants to a feed-intariff of some 32,590 HUF per MWh (approx. EUR 100 per MWh) over a period of up to 25 years, with a maximum approved and supported production of 15,500 MWh per license. Total annual revenues of all eight power plants are expected to amount to around EUR 680,000. Following the revaluation of the Group's proprietary portfolio according to IAS 16, an estimated EUR 2.7 million will be recorded in the Group's Other Comprehensive Income in the Profit and Loss Statement in 2019Q1.

The eight PV power plants in Almásfüzitő are part of the company's 11.5 MWp proprietary PV power plant portfolio in Hungary, for which Photon Energy secured long-term non-recourse project financing with K&H Bank, the Hungarian subsidiary of the Belgian KBC Group and one of Hungary's largest banking and financial services firms as well as a leading local player in project finance, earlier this year.

1.3 Development approval granted for our Gunnedah solar farm project in Australia.

During the reporting period, Canadian Solar and Photon Energy obtained Development Approval from the NSW Department of Planning and Environment for the construction of a 150 MWp solar farm in Gunnedah. Transgrid accepted the GPS studies after which the AEMO issued both the 5.3.4A and 5.4.3B letters approving the grid connection in January 2019. This is a major milestone for Photon Energy in Australia, making Gunnedah the second project progressed with Canadian Solar as development partners and validating Photon Energy's long term strategy and commitment to the Australian market.

1.4 Photon Energy acquires three projects with a total capacity of 2.1 MWp in Hungary.

After the reporting period, Photon Energy announced the expansion of its Hungarian project pipeline by three additional PV projects with a total planned installed capacity of 2.1 MWp in the municipality of Malyi, close to Miskolc in the north of the country. The transaction consists in the acquisition of three project companies, that each own a KÁT license entitling them to a feed-in-tariff of some HUF 32,590 per MWh (approx. EUR 100 per MWh) over a period of 25 years with a maximum approved and supported production of 16,500 MWh per license. The acquired PV projects are expected to be ready-to-build in 2019Q3.

The announced transaction increases Photon Energy's photovoltaic pipeline in Hungary to 30 projects with a total planned installed capacity of 20.9 MWp. Together with our existing portfolio of 11.5 MWp, in Hungary, we have secured a 32.4 MWp portfolio in the country, bringing the Group another step closer to its goal to build 50 MWp of PV power plants for long-term ownership in Hungary until 2020.

1.5 Reporting on Photon Energy's project pipeline.

As of the reporting date, Photon Energy is developing PV projects in Australia (1,360 MWp) and Hungary (20.9 MWp) and is evaluating further markets for opportunities.

For detailed information, please refer to chapter 3 "Reporting on Photon Energy's project pipeline".

2. Proprietary PV plants

The table below represents power plants owned directly or indirectly by Photon Energy N.V. as of the date of the report.

Table 1. Production results in March 2019

Project name	Capacity	Feed-in-Tariff	Prod. 2019 March	Proj. 2019 March	Perf.	YTD Prod.	YTD Proj.	Perf.	YTD YoY
Unit	kWp	per MWh, in 2019	kWh	kWh	%	kWh	kWh	%	%
Komorovice	2,354	CZK 14,530	207,364	168,956	22.7%	428,694	294,329	45.7%	20.3%
Zvíkov I	2,031	CZK 14,530	205,619	148,087	38.8%	448,024	257,974	73.7%	33.6%
Dolní Dvořiště	1,645	CZK 14,530	139,199	123,192	13.0%	292,993	214,606	36.5%	44.3%
Svatoslav	1,231	CZK 14,530	97,627	91,495	6.7%	200,831	159,387	26.0%	27.7%
Slavkov	1,159	CZK 14,530	121,072	87,129	39.0%	241,498	151,782	59.1%	29.3%
Mostkovice SPV 1	210	CZK 14,530	21,172	15,635	35.4%	39,809	31,552	26.2%	34.2%
Mostkovice SPV 3	926	CZK 15,610	94,841	66,694	42.2%	173,729	118,624	46.5%	35.7%
Zdice I	1,499	CZK 14,530	142,082	108,608	30.8%	298,169	189,199	57.6%	16.2%
Zdice II	1,499	CZK 14,530	142,926	108,608	31.6%	301,033	189,199	59.1%	16.1%
Radvanice	2,305	CZK 14,530	228,419	167,237	36.6%	441,277	291,335	51.5%	33.1%
Břeclav rooftop	137	CZK 14,530	14,331	10,972	30.6%	28,633	22,347	28.1%	34.5%
Total Czech PP	14,996		1,414,651	1,096,612	29.0%	2,894,690	1,920,333	50.7%	27.8%
Babiná II	999	EUR 425.12	81,070	72,467	11.9%	156,542	138,743	12.8%	40.3%
Babina III	999	EUR 425.12	84,540	72,467	16.7%	163,435	138,743	17.8%	46.2%
Prša I.	999	EUR 425.12	92,968	79,379	17.1%	177,006	139,076	27.3%	43.9%
Blatna	700	EUR 425.12	58,161	59,487	-2.2%	115,257	115,331	-0.1%	35.3%
Mokra Luka 1	963	EUR 382.61	118,233	81,608	44.9%	245,801	161,146	52.5%	66.9%
Mokra Luka 2	963	EUR 382.61	120,413	81,608	47.6%	254,516	161,146	57.9%	68.8%
Jovice 1	979	EUR 382.61	86,448	69,791	23.9%	164,131	121,578	35.0%	55.5%
Jovice 2	979	EUR 382.61	85,748	69,791	22.9%	163,411	121,578	34.4%	54.6%
Brestovec	850	EUR 382.61	95,937	66,332	44.6%	182,760	136,453	33.9%	29.0%
Polianka	999	EUR 382.61	82,647	71,215	16.1%	147,540	124,061	18.9%	29.7%
Myjava	999	EUR 382.61	99,198	78,962	25.6%	181,233	157,157	15.3%	25.2%
Total Slovak PP	10,429		1,005,363	803,106	25.2%	1,951,632	1,515,014	28.8%	45.5%
Fertod 1	528	HUF 32,590	59,115	55,549	6.4%	121,488	112,377	8.1%	na
Tiszakécske 1	689	HUF 32,590	81,398	77,646	4.8%	161,000	124,168	29.7%	na
Tiszakécske 2	689	HUF 32,590	82,052	77,778	5.5%	162,114	125,464	29.2%	na
Tiszakécske 3	689	HUF 32,590	82,281	77,591	6.0%	162,586	124,076	31.0%	na
Tiszakécske 4	689	HUF 32,590	82,201	77,778	5.7%	162,597	125,464	29.6%	na
Tiszakécske 5	689	HUF 32,590	82,148	77,778	5.6%	163,368	125,464	30.2%	na
Tiszakécske 6	689	HUF 32,590	81,822	77,646	5.4%	161,376	124,168	30.0%	na
Tiszakécske 7	689	HUF 32,590	81,622	77,475	5.4%	160,456	123,736	29.7%	na
Tiszakécske 8	689	HUF 32,590	79,584	75,839	4.9%	148,865	120,034	24.0%	na
Almásfüzitő 1	695	HUF 32,590	69,103	76,623	-9.8%	69,103	76,623	-9.8%	na
Almásfüzitő 2	695	HUF 32,590	67,968	76,588	-11.3%	67,968	76,588	-11.3%	na
Almásfüzitő 3	695	HUF 32,590	67,651	76,388	-11.4%	67,651	76,388	-11.4%	na
Almásfüzitő 4	695	HUF 32,590	70,150	76,730	-8.6%	70,150	76,730	-8.6%	na
Almásfüzitő 5	695	HUF 32,590	70,368	76,451	-8.0%	70,368	76,451	-8.0%	na
Almásfüzitő 6	660	HUF 32,590	69,867	73,552	-5.0%	69,867	73,552	-5.0%	na
Almásfüzitő 7	691	HUF 32,590	70,070	76,026	-7.8%	70,070	76,026	-7.8%	na
Almásfüzitő 8	668	HUF 32,590	77,627	74,362	4.4%	77,627	74,362	4.4%	na
Total Hungarian PP	11,535		1,275,025	1,281,810	-0.5%	1,966,653	1,711,671	14.9%	na
Symonston	144	AUD 301.60	14,611	16,240	-10.0%	55,231	57,550	-4.0%	-7.6%
Total Australian PP	144		14,611	16,240	-10.0%	55,231	57,550	-4.0%	-7.6%
							•		
Total Notes:	37,104		3,709,650	3,197,768	16.0%	6,868,206	5,204,568 Iate i.e. from Jar	32.0%	87.4%

Notes:

Capacity: installed capacity of the power plant Prod.: production in the reporting month

Proj.: projection in the reporting month

Perf.: performance of the power plant in reporting month i.e. (production in Month

I projection for Month). 1

YTD Prod.: accumulated production year-to-date i.e. from January until the end of the reporting month.

YTD Proj.: accumulated projection year-to-date i.e. from January until the end of the reporting month

Perf. YTD: performance of the power plant year-to-date i.e. (YTD prod. in 2019/ YTD proj. in 2019) - 1

YoY ratio: (YTD Prod. in 2019/ YTD Prod. in 2018) – 1. YTD Prod. in 2019 includes the Hungarian production data.



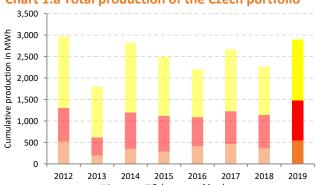


Chart 1.b Total production of the Slovak portfolio

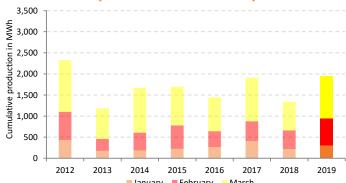


Chart 2. Generation results versus forecast between 1 January 2014 and 31 March 2019

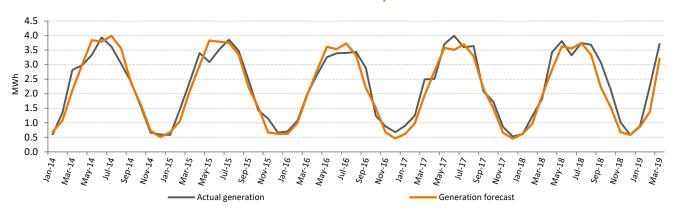
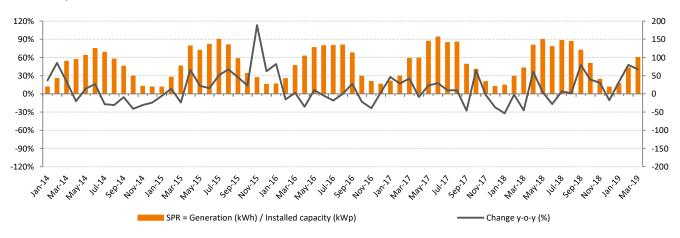


Chart 3. Specific Performance



Specific Performance Ratio is a measure of efficiency which shows the amount of kWh generated per 1 kWp of installed capacity and enables the simple comparison of year-on-year results and seasonal fluctuations during the year.

March proved to be an excellent month in terms of weather conditions, which resulted in an average performance of the proprietary power plants coming in 16.0% above expectations (+42.2% YTD, +32.0% YTD YOY). The Czech and Slovak portfolios performed on average above expectations by 29.0% and 25.2%

respectively. In contrast, the Australian power plant and the Hungarian portfolio underperformed plans by 0.5% and 10.0%. Specific performance increased by 40% YOY to 100 kWh/kWp in March.

3. Reporting on Photon Energy's project pipeline

As of the reporting date, Photon Energy is developing PV projects in Australia (1,360 MWp) and Hungary (20.9 MWp) and is evaluating further markets for opportunities.

Project development is a crucial activity in Photon Energy's business model of covering the entire value chain of PV power plants. The main objective of Photon Energy's project development activities is to expand its proprietary portfolio of PV power plants for long-term ownership, which provides recurring revenues and free cash flows to the Group. For financial or strategic reasons Photon Energy may decide to cooperate with third-party investors either on a joint-venture basis or with a view of exiting the projects to such investors entirely. Ownership of project rights provides Photon Energy with a high level of control and allows locking in EPC (one-off) and O&M (long-term) services. Hence, project development is a key driver of Photon Energy's future growth. The Group's past experience in project development and financing in the Czech Republic, Slovakia, Germany and Italy is an important factor in selecting attractive markets and reducing the inherent risks related to project development

Country	Location	Project function	Share	MWp	Commercial Model	Land	Grid connection	Construction permit	Expected RTB
Australia	Leeton	Own portfolio	100%	14.0	Retailer PPA	Secured	Secured	Secured	2019Q2
Total Own portfolio Australia			14.0						
Hungary	Fertöd II	Own portfolio	100%	3.5	Licensed PPA	Secured	Secured	Ongoing	2019Q2
Hungary	Monor	Own portfolio	100%	5.6	Licensed PPA	Secured	Secured	Ongoing	2019Q2
Hungary	Tata	Own portfolio	100%	5.5	Licensed PPA	Secured	Secured	Secured	2019Q2
Hungary	Taszár	Own portfolio	100%	2.1	Licensed PPA	Secured	Secured	Ongoing	2019Q2
Hungary	Nagyecsed	Own portfolio	100%	2.1	Licensed PPA	Secured	Secured	Secured	2019Q1
Hungary	Malyi	Own portfolio	100%	2.1	Licensed PPA	Secured	Secured	Secured	2019Q3
Total Own portfolio Hungary			20.9						
Total Own portfolio			34.9						
Australia	Gunning	Developer	49%	316.0		Secured	Ongoing	Ongoing	2019Q4
Australia	Gunnedah	Developer	25%	150.0	Co-development & co-financing agreement with	Secured	Ongoing	Ongoing	2019Q2
Australia	Suntop 1	Developer	25%	200.0		Secured	Ongoing	Secured	2019Q2
Australia	Maryvale	Developer	25%	160.0	Canadian Solar	Secured	Ongoing	Ongoing	2019Q2
Australia	Suntop 2	Developer	25%	230.0		Ongoing	Ongoing	Ongoing	2019Q2
Australia	Carrick	Developer	51%	144.0	All options open	Secured	Ongoing	Ongoing	2019Q4
Australia	Brewongle	Developer	51%	146.0	All options open	Secured	Ongoing	Ongoing	2019Q4
Total Development Australia			1,346.0						

Note: Emarket = Electricity market, GC = Green certificates, PPA = Power Purchase Agreement, RTB = Ready-to-build

PV projects have two definitions of capacity. The grid connection capacity is expressed as the maximum of kilowatts or megawatts which can be fed into the grid at any point in time. Electricity grids run on alternating current (AC). Solar modules produce direct current (DC), which is transformed into AC by inverters. Heat, cable lines, inverters and transformers lead to energy losses in the system between the solar modules and the grid connection point. Cumulatively system losses typically add up to 15-20%. Therefore, for a given grid connection capacity a larger module capacity (expressed in Watt peak – Wp) can be installed without exceeding the grid connection limit. At times of extremely high production, inverters can reduce the volume of electricity so that the plant stays within the grid connection limits. Photon Energy will refer to the installed DC capacity of projects expressed in Megawatt peak (MWp) in its reporting, which might fluctuate over the project development process.

Australia

Photon Energy has eight large scale solar farms at different stages of development in New South Wales. The project pipeline is among the largest pipelines of Solar projects in NSW representing a total capacity of 1,360 MWp.

In January 2018, as a result of its development partner selection process managed by its financial advisor Pottinger, the company has signed an agreement for the joint development of five of its utility scale solar projects with a total capacity of 1.14 GWp in New South Wales, Australia with Canadian Solar, one of the world's largest solar power companies.

Canadian Solar has become a co-shareholder in the project companies and is providing development financing to complete the development of these projects totalling 1.14 GWp, including the project in Gunning as well as four projects co-developed with a local partner, namely in Suntop 1, Mumbil (project replaced by Suntop 2 project during the development process, please see details below), Gunnedah, and Maryvale.

Canadian Solar acquired a 51% shareholding in all five project companies. The equity capital contributed by Canadian Solar is subject to certain development milestones, joint management processes and other terms customary for project co-development and covers the development budgets to bring all five projects to the ready-to-build stage. Post-transaction, Photon Energy NV retains a 49% stake in the Gunning project and 24.99% stakes in the four other projects.

According to the terms of the transaction, Photon Energy NV has recognized an AUD 4.73 million (EUR 3.07 million) realised capital gain and an additional contribution to consolidated equity of AUD 1.93 million (EUR 1.21 million) related to the increased value of the remaining equity stakes in the five project companies in its consolidated financial statements for 2018Q1.

The current status for these projects co-developed with Canadian Solar is:

- **Gunnedah (150 MWp)**: The project was under review by the NSW Department of Planning and Environment and was submitted to the Independent Planning Committee for determination which was granted on 12 March 2019. Transgrid accepted the GPS studies after which the AEMO issued both the 5.3.4A and 5.4.3B letters approving the grid connection in January 2019.
- Suntop (200 MWp): The Development approval for the project was granted on 4 December 2018 for a capacity of up to 200 MWp. Transgrid accepted the GPS studies after which the AEMO issued both the 5.3.4A and 5.4.3B letters approving the grid connection in January 2019.
- **Gunning (316 MWp)**: Site assessments are progressing and we are finalising the site layouts to complete the EIS. In parallel we are progressing with the Transaction Summary with Transgrid.
- Maryvale(160 MWp): The GPS and grid connection options are currently under review and in discussions with Essential Energy. The EIS was submitted in November 2018 to the NSW Department of Planning and Environment and public exhibition ended in December. In the meantime we have responded to submissions to the project and are awaiting determination in late April 2019. The GPS process is underway and will be submitted to Essential Energy shortlfy after.
- Mumbil/Suntop 2 (230 MWp): The findings of the feasibility study of the Mumbil Solar Farm project revealed significant issues related to aspects such as soil erosion, aboriginal heritage protection, and challenges of waterways. Following a thorough feasibility process Canadian Solar and Photon Energy have determined that the proposed Mumbil Solar Farm will not be proceeding. However, the joint venture has lodged a preliminary environmental assessment to significantly expand the size of the Suntop Solar Farm project ("Suntop 2") by a further 230 MWp. Both, development efforts and budget, for the Mumbil project will be relocated to the Suntop 2 project. We are completing community consultation and the project will be soon ready for submission.

For the other projects, the status is:

- Leeton (14 MWp): In response to tightening grid connection standards which require additional grid connection studies, a revised system size of 2 times 5 MW (7 MWp) has been re-designed for single axis tracking and is now proposed. DA approval has been amended for the change in technology and grid connection process with Essential Energy is now in the final stages.
- Carrick (144 MWp): The EIS and GPS preparation process is underway and due to be ready for submission by 2019Q2.
- Brewongle (146 MWp): The EIS and GPS preparation process is underway and due to be ready for submission in 2019Q3.

Hungary

Built and grid-connected power plants (11.5MWp)

- Fertőd I (0.5 MWp): On 28 March 2018, Photon Energy announced the connection of its first solar power plant in the Hungarian town of Fertőd, in the Győr-Moson-Sopron region. The 528 kWp power plant project has been acquired by Photon Energy in July 2017 and built by the company's EPC subsidiary Photon Energy Solutions HU Kft. During the 25-year support period the power plant is licensed to sell 14.3 GWh of renewable energy, generating revenues of around EUR 1.5 million over the entire period.
- Tiszakécske (5.5 MWp): On 13 December 2018, Photon Energy announced that its subsidiary Photon Energy Solutions HU Kft built and grid-connected eight PV power plants with a combined capacity of 5.5 MWp located in Tiszakécske. Covering an area of 7.9 hectares, the plants are connected to the grid of E.ON Tiszántúli Áramhálózati Zrt and are expected to generate around 6.7 GWh of electricity per year. Photon Energy owns and operates these projects through eight fully-owned subsidiaries that each own a KÁT license entitling them to a feed-in-tariff of some 32,000 HUF per MWh (approx. EUR 100 per MWh) over a period of up to 25 years, with a maximum approved and supported production of 15,575 MWh per license. Total annual revenues of all eight power plants are expected to amount to EUR 660,000. Following the revaluation of the Group's proprietary portfolio according to IAS 16, an estimated EUR 2.2 million was recorded in the Group's Other Comprehensive Income in the Profit and Loss Statement in 2018Q4.
- Almásfüzitő (5.5 MWp): On 6 March 2019, Photon Energy announced that its subsidiary Photon Energy Solutions HU Kft built and connected eight PV power plants with a combined capacity of 5.5 MWp located in Almásfüzitő. Covering an area of 7.0 hectares, the plants are connected to the grid of E.ON Észak-dunántúli Áramhálózati Zrt and are expected to generate around 6.8 GWh of electricity per year. The Group owns and operates these projects through its fully-owned subsidiariy Rácio Master Kft. that owns eight KÁT licenses entitling it to a feed-in-tariff of some 32,000 HUF per MWh (approx. EUR 100 per MWh) over a period of up to 25 years, with a maximum approved and supported production of 15,500 MWh per license. Total annual revenues of all eight power plants are expected to amount to around EUR 680,000. Following the revaluation of the Group's proprietary portfolio according to IAS 16, an estimated EUR 2.7 million will be recorded in the Group's Other Comprehensive Income in the Profit and Loss Statement in 2019Q1.

The PV power plants in Fertőd I, Tiszakécske, and Almásfüzitő are part of the company's 11.5 MWp proprietary PV power plant portfolio in Hungary, for which Photon Energy secured long-term non-recourse project financing with K&H Bank, the Hungarian subsidiary of the Belgian KBC Group and one of Hungary's largest banking and financial services firms as well as a leading local player in project finance, earlier this year.

PV projects under development (20.9 MWp)

- Monor (5.6 MWp): In Monor Photon Energy is developing eight projects with a grid connection capacity of 498 KW AC each. In May 2017, Photon Energy received the energy production licenses under the KÁT support system, allowing each plant to feed a total volume of 16.950 GWh of electricity into the grid at the guaranteed price of HUF 32,590 per MWh (approx. EUR 100 per MWh), adjusted every year with inflation minus one percent, per KWh over 25 years from the date of grid connection. The KÁT licenses provide Photon Energy with a 2-year period (extendable to 4 years) for the commissioning of all plants since the date of the application for the KÁT licenses. The projects are expected to be ready to build in 2019Q2.
- Fertőd II (3.5MWp): In February 2018, Photon Energy announced the expansion of its project pipeline by five additional projects in Fertőd (referred to as Fertőd II), where the company's fully-owned subsidiary Fertőd Napenergia-Termelő Kft. has constructed the Group's first photovoltaic power plant in Hungary with an installed capacity of 528 KWp (referred to as Fertőd I above). Photon Energy's fully-owned subsidiary Photon Energy HU SPV 1 Kft. managed to secure additional grid connection capacity of 2.5 MW AC and usage rights for over 5 hectares of land located right next to the 528 KWp photovoltaic power plant built in Fertőd I. Photon Energy HU SPV 1 Kft. has moved its remaining three KÁT licenses not used in Monor to the secured land plots in Fertőd. The fourth project will be realized by the Group's subsidiary Ráció Master Kft., using its ninth KÁT license which cannot be used in its primary location of Almásfüzitő, where eight photovoltaic power plant projects were built. The Group has acquired another project company with one KÁT license to be used for the fifth project in Fertőd II. Construction has just started and the power plants are expected to be connected to the grid in 2019Q3.
- Tata (5.5 MWp): in February 2018, Photon Energy announced the acquisition of five project companies with all land, grid connection capacity rights and KÁT licenses required for the construction of eight PV power plants with a total installed capacity of 5.5 MWp near the North-Western Hungarian municipality of Tata. These projects have reached the ready-to-build stage in 2018Q3 and the feed in cable permit is expected by the end of 2019Q2.

- Taszár (2.1 MWp): In 2018Q4, Photon Energy signed a share purchase agreement for 100% of the shares of Optisolar Kft., which owns three KÁT licenses, entitling it to a feed-in-tariff of some HUF 32,590 per MWh (approx. EUR 100 per MWh) over a period of 25 years, with a maximum approved and supported production of 16,475 MWh per license, grid connection and land usage rights for PV projects in the municipality of Taszár. Conditions precedents of the share purchase agreement were fulfilled in March, allowing a construction to start in 2019Q2 for a total installed DC capacity of 2.1 MWp.
- Nagyecsed (2.1 MWp): In February 2019, Photon Energy NV announced the expansion of its Hungarian project pipeline by three additional PV projects with a total installed capacity of 2.1 MWp in the municipality of Nagyecsed, through the acquisition of three project companies, that each own a KÁT license entitling them to a feed-in-tariff of some HUF 32,590 per MWh (approx. EUR 100 per MWh) over a period of 25 years, with a maximum approved and supported production of 15,075 MWh per license. The acquired PV projects are at the ready-to-build stage and Photon Energy expects to start construction in 2019Q2.
- Malyi (2.1 MWp): In April 2019 Photon Energy NV announces the expansion of its Hungarian project pipeline by three additional PV projects with a total planned installed capacity of 2.1 MWp in the municipality of Malyi, close to Miskolc in the north of the country. The transaction consists in the acquisition of three project companies, that each own a KÁT license entitling them to a feed-in-tariff of some HUF 32,590 per MWh (approx. EUR 100 per MWh) over a period of 25 years with a maximum approved and supported production of 16,500 MWh per license. The acquired PV projects are expected to be ready-to-build in 2019Q3.

As of the date of the report, Photon Energy's photovoltaic pipeline in Hungary is made of 30 projects with a total installed capacity of 20.9 MWp, coming on top of the 11.5 MWp of already constructed and connected power plants in Tiszakécske (5.5 MWp), Almásfüzitő (5.5 MWp) and Fertőd (0.5 MWp). We therefore have secured a 32.3 MWp portfolio in the country, consistent with the Group's goal to build 50 MWp of PV power plants for long-term ownership in Hungary until 2020.

4. Enterprise value & Share price performance

4.1 NewConnect (Warsaw Stock Exchange)

On 31 March 2019, the share price (ISIN NL0010391108) closed at a price of PLN 2.10 (+9% MoM, +14% YTD), corresponding to a price to book ratio of 0.84x. The Company reports a monthly trading volume of 92,488 shares (vs an average of 128,718 shares traded monthly in 2018).

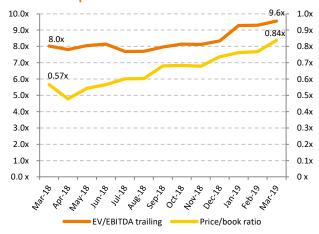
Chart 4. Enterprise value vs. trailing 12 months (TTM) EBITDA



Notes:

EV – Enterprise value is calculated as the market capitalisation as of the end of the reporting month, plus debt, plus minority interest, minus cash. All the balance sheet data are taken from the last quarterly report. Trailing 12 months EBITDA – defined as the sum of EBITDA reported in the last four quarterly reports; i.e. as of 31.03.2019, the sum of EBITDA reported in 2018Q1, Q2, Q3 & Q4.

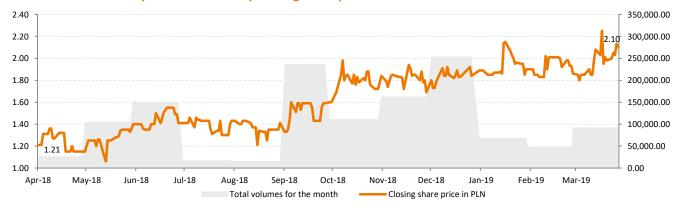
Chart 5. Enterprise value / trailing 12 months EBITDA and price to book ratio



Price/book ratio – is calculated by dividing the closing price of the stock as of the end of the reporting period by the book value per share reported in the latest quarterly report.

EV/EBITDA ratio – is calculated by dividing the Enterprise Value by the Trailing 12 months (TTM) EBITDA.

Chart 6. Total monthly volumes vs. daily closing stock prices



4.2 Free Market (Prague Stock Exchange)

Since 17 October 2016, in addition to the listing on the New-Connect segment of the Warsaw Stock Exchange, the Company's shares have also been traded on the Free Market of the Prague Stock Exchange. No additional shares have been issued, nor any new equity capital raised through this listing.

On 31 March 2019 the share price (ISIN NL0010391108) closed at a price of CZK 13.40 (+16% compared to last month, +173% vs CZK 4.90, the reference price on the first trading day on 17 October 2016), corresponding to a price to book ratio of 0.89x. The Company reports a monthly trading volume of 63,286

shares compared to an average monthly trading volume of

5. Bond trading performance

In December 2016 the Company issued a 7-year corporate bond with a 6% annual coupon and monthly payment in the Czech Republic. The corporate bond, with a denomination of CZK 30,000 (ISIN CZ0000000815), has been traded on the Free Market of the Prague Stock Exchange since 12 December 2016.

On 27 October 2017, the Company issued a 5-year corporate EUR bond with a 7.75% annual coupon and quarterly coupon payments in Germany, Austria and Luxemburg. The target

25.499 shares in 2018.

volume of EUR 30 million was subscribed to in full on 7 September 2018, before the end of the public placement, originally set until 20 September 2018. The corporate bond, with a denomination of EUR 1,000 (ISIN DE000A19MFH4), has been traded on the Open Market of the Frankfurt Stock exchange since 27 October 2017. The bond is also listed on the stock exchanges in Berlin, Hamburg, Hannover, Munich and Stuttgart.

5.1 EUR Bond 2017-22 trading performance

EUR Bond 2017-22 trading performance to date

In the trading period from 27 October 2017 until 31 March 2019, the trading volume amounted to EUR 29.097 million (nominal value, including the volume traded in Berlin, Munich & Stuttgart) with an opening price of 100.00 and a closing price of 105.60 in Frankfurt. During this period the average daily turnover amounted to EUR 81,277.

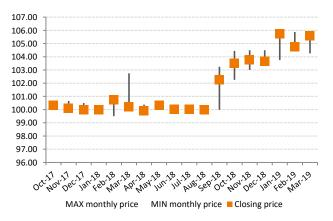
EUR Bond 2017-22 trading performance in February 2019

In March 2019 the trading volume amounted to EUR 384,000 with an opening price of 104.75 and a closing price of 105.60 in Frankfurt. The average daily turnover amounted to EUR 18,277.

Chart 7. The Company's EUR bond 2017-2022 trading on the Frankfurt Stock Exchange in Germany



Chart 8. MIN, MAX and closing monthly prices



5.2 CZK Bond 2016-23 trading performance

In the trading period from 12 December 2016 until 31 March 2019 the trading volume amounted to CZK 9.390 million (+CZK 300,000 compared to last month - nominal value) with a closing price of 100.00.

6. Summary of all information published by the Issuer as current reports for the period covered by the report

In the period covered by this report the following current reports were published in the EBI (Electronic Database Information) system of Warsaw Stock Exchange:

EBI 5/2019 published on 12 March 2019: Monthly report for February 2019.

After the period covered by this report the following current reports were published in the EBI (Electronic Database Information) system of Warsaw Stock Exchange:

None.

In the period covered by this report the following current reports were published in the ESPI (Electronic Information Transmission System) system of Warsaw Stock Exchange:

- ESPI 5/2019 published on 6 March 2019: Photon Energy connects eight power plants in Almásfüzitő, Hungary for a total capacity of 5.5MWp.
- **ESPI 6/2019** published on 12 March 2019: Development approval granted for our Gunnedah Solar farm project in Australia.
- **ESPI 7/2019** published on 19 March 2019: Change in substantial block of shares.

After the period covered by this report the following current reports was published in the ESPI (Electronic Information Transmission System) system of Warsaw Stock Exchange:

- **ESPI 8/2019** published on 06 April 2019: Photon Energy acquires three projects with a total capacity of 2.1 MWp in Hungary.
- 7. Information how the capital raised in the private placement was used in the calendar month covered by the report. If any of the contributed capital was spent in the given month

Not applicable.

8. Investors' calendar

- 15 April 2019 Annual Report for 2018
- 13 May 2019 Entity and consolidated quarterly reports for 2019Q1
- 15 May 2019 Monthly report for April 2019
- 11 June 2019 Monthly report for May 2019
- 10 July 2019 Monthly report for June 2019
- 7 August 2019 Entity and consolidated quarterly reports for 2019Q2
- 12 August 2019 Monthly report for July 2019
- 10 September 2019 Monthly report for August 2019
- 9 October 2019 Monthly report for September 2019
- 7 November 2019 Entity and consolidated quarterly reports for 2019Q3
- 12 November 2019 Monthly report for October 2019
- 11 December 2019 Monthly report for November 2019.

9. Investor relations contact

Emeline Parry, Investor relations manager

Phone: +420 702 206 574

E-mail: ir@photonenergy.com

Photon Energy N.V.

Barbara Strozzilaan 201

1083 HN Amsterdam

The Netherlands

Web: www.photonenergy.com

Amsterdam, 10 April 2019

Georg Hotar, Member of the Board of Directors

Michael Gartner, Member of the Board of Directors